Godwin Wet-Prime















Portable, gasoline-powered Wet-Prime pumps from the people who understand your pumping needs.



g⊕dwin Think Orange. Think Godwin. PUMPS₀ Great Pumps. Great People. Great Pumps. Great People.

www.godwinpumps.com

Dewatering Pumps

Semi-Trash

GWP-25HX GWP-50HX GWP-80HX GWP-100HX

The right pumps for:

- Pumping water with light abrasives & small solids, semi-trash
- Construction & industrial dewatering
- Landscaping & irrigation
- Utilities, manholes & vault draining









Discharge Dia " (mm)	1 (25)	2 (50)	3 (80)	4 (100)
Solids Handling Dia " (mm)	0.2 (5)	0.75 (19)	0.75 (19)	0.75 (19)
Max. Head - ' (m)	106 (32)	95 (29)	85 (26)	92 (28)
Max. Flow - GPM (m ³ /h)	30 (6.9)	158 (36)	238 (54)	383 (87)
Power - HP (kW)	1.1 (0.8)	4.0 (3)	5.5 (4.1)	8.0 (5.9)
Fuel Tank Cap gal. (I)	0.15 (0.55)	0.66 (2.5)	0.95 (3.6)	1.58 (6)
Weight - lbs. (kg)	12.1 (5.5)	51 (23)	64 (29)	123 (56)

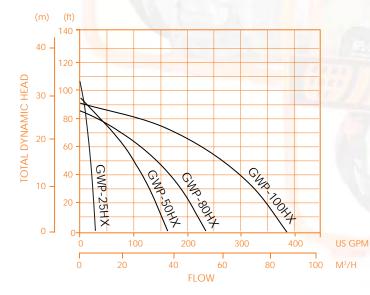
Features & Benefits

GWP-25HX

- Carbon ceramic mechanical seal for increased protection
- Die-cast aluminum volute & impeller
- Lightweight die-cast aluminum pump casing
- High efficiency, four-stroke engine

GWP-50HX, GWP-80HX & GWP-100HX

- Semi-trash handling capability
- Abrasion resistant solid silicon carbide mechanical seal for superior durability
- High-grade ductile iron volute & impeller for reduced wear & maintenance
- Removable, lightweight die-cast aluminum pump casing
- Durable, lightweight steel roll cage for added protection & easy maneuvering
- High performance engine with Oil Alert® system & electronic ignition to increase fuel efficiency
- Rubber mounts for reduced vibration



Trash Pumps

GTP-50HX GTP-80HX GTP-100HX

The right pumps for:

- Construction & industrial, trash-laden water
- Stream/pond dewatering
- Septic tanks & manholes
- Pumping water with light abrasives & solids



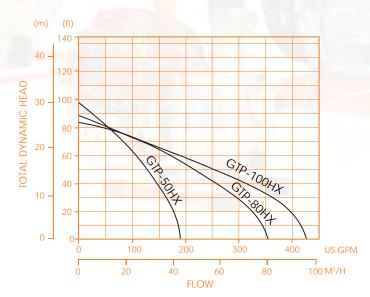




Discharge Dia " (mm)	2 (50)	3 (80)	4 (100)
Solids Handling Dia " (mm)	1 (25)	1.5 (38)	2 (50)
Max. Head - ' (m)	98 (30)	89 (27)	82 (25)
Max. Flow - GPM (m ³ /h)	185 (42)	354 (80)	425 (96)
Power - HP (kW)	5.5 (4.1)	8.0 (6)	11.0 (8.2)
Fuel Tank Cap gal. (I)	0.95 (3.6)	1.58 (6)	1.72 (6.5)
Weight - lbs. (kg)	104 (47)	128 (58)	172 (78)

Features & Benefits

- Solids handling capability
- Abrasion resistant solid silicon carbide mechanical seal for superior durability & protection
- High-grade ductile iron volute & wearplate for reduced wear & maintenance
- Hi-chrome cast iron impeller for reduced wear & maintenance
- Removable, lightweight die-cast aluminum cover & volute for fast debris removal
- Durable, lightweight steel roll cage for added protection & easy maneuvering
- High performance engine with Oil Alert system
 electronic ignition to increase fuel efficiency
- Rubber engine mounts for reduced vibration



Plastic Pump

GPL-50HX

The right pump for:

- Agricultural chemicals
- General dewatering
- Landscaping
- Irrigation
- Saltwater dewatering
- Swimming pools



Discharge Dia " (mm)	2 (50)
Solids Handling Dia " (mm)	0.12 (3)
Max. Head - ' (m)	85 (26)
Max. Flow - GPM (m ³ /h)	148 (34)
Power - HP (kW)	4.0 (3.0)
Fuel Tank Cap gal. (I)	0.45 (1.7)
Weight - lbs. (kg)	46 (21)

(m) (ft) 30 100 100 150 US GPM 100 US GP

Features & Benefits

- Lightweight, thermoplastic construction resists light chemicals & corrosion
- Carbon ceramic seals with EPDM elastomers for increased protection
- Thermoplastic volute & impeller for increased portability & chemical resistance
- Durable, lightweight steel roll cage for added protection & easy maneuvering
- High performance engine with Oil Alert system & electronic ignition to increase fuel efficiency

Diaphragm Pump

GDP-80HX

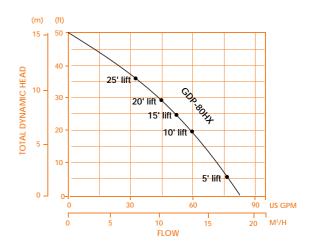
The right pump for:

- Construction dewatering
- Mud, sand & sludge
- Utility dewatering
- Limited wellpointing



135 (61.2)

Discharge Dia " (mm)	3 (80)
Solids Handling Dia " (mm)	2 (50)
Max. Head - ' (m)	50 (15.2)
Max. Flow - GPM (m³/h)	80 (18)
Power - HP (kW)	5.5 (4.0)
Fuel Tank Cap gal. (I)	0.95 (3.6)



Features & Benefits

- Large solids handling capability
- Dry running
- Easy-priming positive displacement design
- Easily replaced neoprene rubber elastomer diaphragm and nitrile (Buna-N) flapper valves
- Portable, lightweight aluminum casing

Weight - Ibs. (kg)

Pressure Pumps

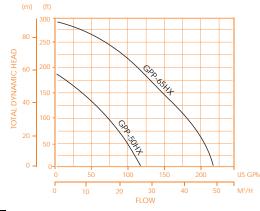
GPP-50HX GPP-65HX

The right pump for:

- Marine construction
- Remote firefighting
- Landscaping
- Irrigation
- Tank cleaning
- Jetting







Discharge Dia " (mm)	2 (50)	2.5 (65)
Solids Handling Dia " (mm)	0.12 (3)	0.375 (9.5)
Max. Head - ' (m)	187 (57)	285 (87)
Max. Flow - GPM (m³/h)	116 (26)	218 (49)
Power - HP (kW)	5.5 (4.1)	13 (9.7)
Fuel Tank Cap gal. (I)	0.95 (3.6)	1.73 (6.5)
Weight - Ibs. (kg)	71 (32)	128 (58)

Features & Benefits

- Carbon ceramic seals for increased durability & shaft/seal protection
- ▶ GPP-50HX: Cast iron volute & impeller; GPP-65HX: Aluminum volute & impeller
- Durable, lightweight steel roll cage for added protection & easy maneuvering
- ▶ High performance engine with Oil Alert system & electronic ignition to increase fuel efficiency
- GPP-65HX features exhaust-driven venturi for automatic priming

Parts & Accessories

Godwin Pumps has built its reputation on reliability. Our parts and service are available to meet your pumping emergencies whenever and wherever they occur.





Our parts inventory includes a full range of replacement parts for each of the pumps we sell. In addition, we stock a variety of suction and discharge hoses and couplings to complete your pumping application needs.

Our service and support include 24/7 on-site service and repair, engineering specialists to tailor pumping solutions specific to your prehensive parts and service facility.



Wet-Prime Pumps

Godwin Pumps is pleased to introduce its new line of portable, gasoline-powered Wet-Prime pumps. Available in dewatering, trash, plastic and pressure models with both Honda® and Subaru Robin® engines, Godwin Wet-Prime pumps are capable of maximum heads to 285' and maximum flows to 425 GPM. Ideal for applications including construction dewatering, landscaping and irrigation, farming, remote firefighting and marine construction, the Wet-Prime series is backed by the same dependable parts and service availability as Godwin's Dri-Prime®, Heidra® and Sub-Prime® pumps.

Reliable. Reputable. Responsive.
Think Orange. Think Godwin. Great Pumps. Great People.













Home Offices

Bridgeport, NJ • Telephone +1 (856) 467-3636 Gloucestershire, England • Telephone +44 (0)1285 750271 www.godwinpumps.com

Local Distributor: